Nederman

BenchTop Extraction Arm FX2 100 CHEM

The best and most cost-efficient solution for extraction of hazardous airborne contaminants, in applications where small, flexible and easy-to-use arms are required.



Nederman FX2 arms are made of lightweight anodized aluminium sections, with three adjustable, composite friction joints. Offering strength and durability combined with easy handling, they can be used in many types of environment. They are especially suitable for applications where small, flexible and easy-to-use arms are required. With the profiles made of anodized aluminum with a white electrophoretic deposition coating, the arm is ideal for fume extraction in aggressive environments where corrosion resistance must be assured.

- Optimal efficiency and low noise provides safe and quiet working environment
- Ceilings, walls and floors or fixed to worktops mountings and cut2fit extension profile gives maximum installation flexibility
- The two outermost arm joints can rotate and swivel through 360°, which gives the unique maneuverability
- The lean, smooth and aesthetic design allows arms to fit in well in any environment without compromising its durability and reliability
- Highly integrated products that save customers' time and costs, as well as providing the reliability and functionality to deliver a better performance

Product name	BenchTop Extraction Arm FX2 100 CHEM
Noise level (dB(A))	62 dB(A) at 450 m3/h
Installation	[Indoor]
Material	Tubes in anodized aluminium with a white electrophoretic deposition coating. Joints in PP plastic. Duct connector in EPDM rubber. Minihood in PP plastic.
Fume temperature	max 70°C
Extraction arm diameter (mm)	100
Airflow (m³/h)	200 - 450
Colour	White



Image	Description	Arm length (m)	Weight (kg)	Model
~	FX2-CHEM-D100-L1200- Up/Down-Low	1,2	4,8	70605644*
	FX2-CHEM-D100-L1200-Up-PLUS	1,2	5,9	70505744**
and a	FX2-CHEM-D100-L1200- Up/Down-Through	1,2	4,1	70605844***
~	FX2-CHEM-D100-L1800-Up-Low	1,8	5,9	70605944****
	FX2-CHEM-D100-L1800-Up-PLUS	1,8	7,7	70606044**
	FX2-CHEM-D100-L1800-Down- Low	1,8	5,9	70606144****
and a	FX2-CHEM-D100-L1800-Down- Through	1,8	5,9	70606244*****
1	FX2-CHEM-D100-L2400-Up-Low	2,4	6,9	70506344****
	FX2-CHEM-D100-L2400-Up-PLUS	2,4	8,7	70606444**

*Up/Down-Low **Up-PLUS

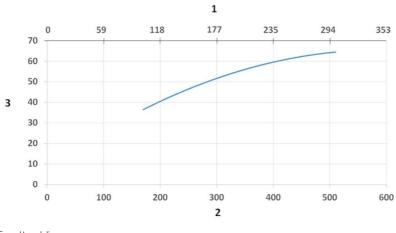
***Up/Down-Through

****Up-Low *****Down-Low *****Down-Through



	Accessory	Part No
8	FX2-Duct connector-ORIG/CHEM-D100	70377040
	FX-Bracket kit-D50/75/100-L190	70501144
	FFX2-Bracket kit-D50/75/100-L500	70377042
	FX2-Wall BRKT kit-Flat-L190-White	70377043
	FX2-Wall-P BRKT kit-D50/75/100-L190	70377046
	FX2-Bench bracket kit-D50/75/100	70501444
0	FX-Classic bracket-D50/75/100	70501244
	FX-Cut2fit extension-L1100.	70501344
	FX-Cut2fit extension-L2200	70374600
cue - 303	FX-Ceiling cover plate	70502644
-	FX2-Ceiling cover plate-PLUS	70377045
- Caro	FX-Combi hood-CHEM-D50/75/100	70500344
- Crack	FX-Dome hood-CHEM-D50/75/100	70376984
	FX-Metal hood-ORIG/CHEM-D50/75/100	70500444
- Aller	FX-Flange hood-CHEM-D50/75/100	70503044
	FX2-Al duct-L1000-D75/100toD100-WHT.	70377054
	FX2-Al duct-L2000-D75/100toD100-WHT	70377055
	FX-Hose-D100-L3000-Grey	70377099
	FX-Hose D125-L5000-Grey	70377100
9	FX2-Hose support ring-D100	70377068
6	FX2-Hose support ring-D125	70377069

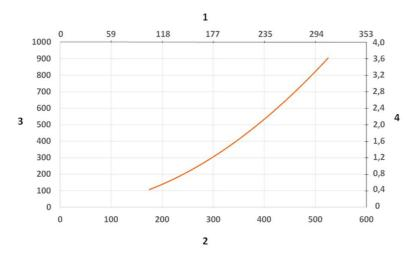




Sound Level diagram: 1) X- Axis: Air Flow Rate (cfm) 2) X- Axis: Air Flow Rate (m/h)

3) Y-Axis: Sound Pressure Level (dB) (A))

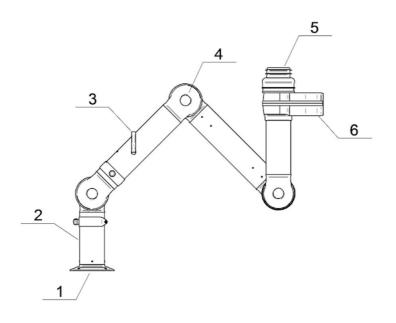




Pressure Drop diagram: 1) X- Axis: Air Flow Rate (cfm) 2) X- Axis: Air Flow Rate (m/h)

3) Y-Axis: Static Pressure Drop (Pa)4) Y-Axis: Static Pressure Drop (in. wg.)





Material: 1) Flange: PP

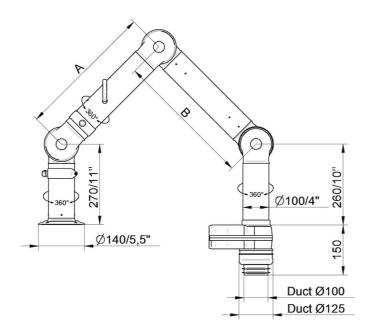
2) Tubes: Aluminum: anodized 10 $\mu\text{m},$ with white electrophoretic deposition coating

- 3) Damper adjustment handle: Aluminum: anodized 10 μm Internal spring: Staineless steel Damper blade: Conductive TP & PP plastic
- 4) Joints: PP with glass fibre reinforcement Plastic rings: PP with glass fibre reinforcement Axial locking rings: PP with glass fibre reinforcement Adjustment knobs: PA & EDS plastic Threaded shaft inside joints: Stainless Steel

5) Duct connector: EPDM Rubber

6) Swivel: Aluminum, powder coating Rivets: Aluminum Bearings swivel: PP with glass fibre reinforcement

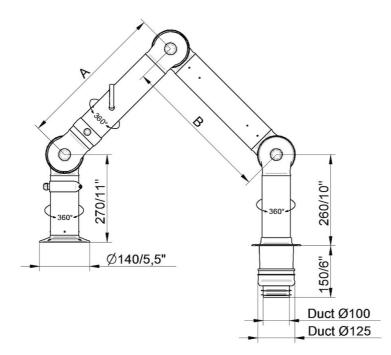




• FX2-CHEM-D100-L1200-Up/Down-Low Part number: 70605644 Max. working radius: 1170 mm (46,1 in) A: 450 mm (17,7 in) B: 450 mm (17,7 in)

• FX2-CHEM-D100-L1800-Down-Low Part number: 70606144 Max. working radius: 1770 mm (69,7 in) A: 750 mm (29,5 in) B: 750 mm (29,5 in)

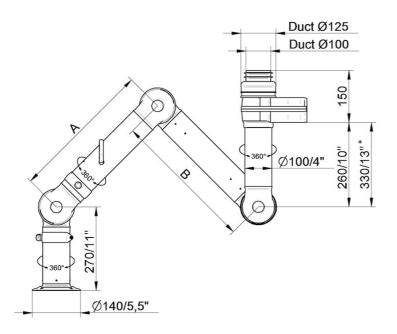




• FX2-CHEM-D100-L1200-Up/Down-Through Part number: 70605844 Max. working radius: 1170 mm (46,1 in) A: 450 mm (17,7 in) B: 450 mm (17,7 in)

• FX2-CHEM-D100-L1800-Down-Through Part number: 70606244 Max. working radius: 1770 mm (69,7 in) A: 750 mm (29,5 in) B: 750 mm (29,5 in)



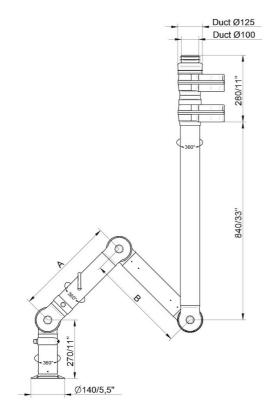


• FX2-CHEM-D100-L1200-Up/Down-Low Part number: 70605644 Max. working radius: 1170 mm (46,1 in) A: 450 mm (17,7 in) B: 450 mm (17,7 in)

• FX2-CHEM-D100-L1800-Up-Low Part number: 70605944 Max. working radius: 1770 mm (69,7 in) A: 750 mm (29,5 in) B: 750 mm (29,5 in)

* • FX2-CHEM-D100-L2400-Up-Low Part number: 70606344 Max. working radius: 2290 mm (90,2 in) A: 1010 mm (39,7 in) B: 1010 mm (39,7 in)



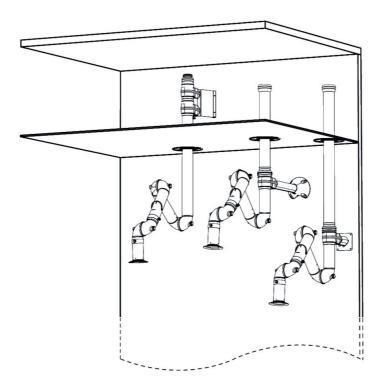


• FX2-CHEM-D100-L1200-Up-PLUS Part number: 70605744 Max. working radius: 1170 mm (46,1 in) A: 450 mm (17,7 in) B: 450 mm (17,7 in)

• FX2-CHEM-D100-L1800-Up-PLUS Part number: 70606044 Max. working radius: 1770 mm (69,7 in) A: 750 mm (29,5 in) B: 750 mm (29,5 in)

• FX2-CHEM-D100-L2400-Up-PLUS Part number: 70606444 Max. working radius: 2290 mm (90,2 in) A: 1010 mm (39,7 in) B: 1010 mm (39,7 in)



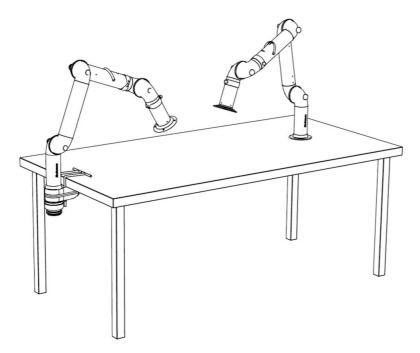


Wall mounting examples: Left: FX2-Up-PLUS arm with following accessories: -FX2-Wall-P BRKT kit-D-50/75/100-L190 -FX2-Ceiling cover plate-PLUS

Middle: FX2-Up-Low arm with following accessories: -FX2-Bracket kit-D-50/75/100-L500 -FX2-Ceiling cover plate-PLUS -FX2-Alu duct-WHT -FX2-Duct connector-ORIG/CHEM-D100

Right: FX2-Up-Low arm with following accessories: -FX2-Wall BRKT kit-Flat-L190-White -FX2-Ceiling cover plate-PLUS -FX2-Alu duct-WHT -FX2-Duct connector-ORIG/CHEM-D100

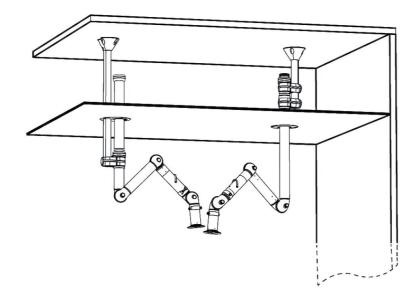




Bench mounting examples: Left: FX2-Down-Low arm with following accessories: -FX2-Bench bracket kit-D-50/75/100

Right: FX2-Down-Through arm

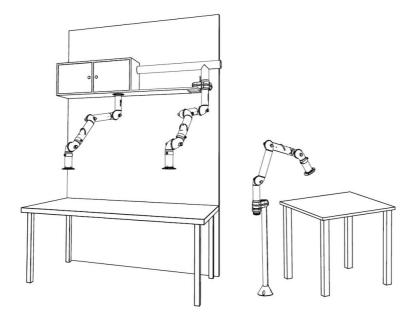




Ceiling mounting example: Left: FX2-Up-Low arm with following accessories: -FX-Classic bracket -FX-Cut2fit extension-L1100 -FX2-Alu duct-WHT -FX2-Duct connector-ORIG/CHEM-D100 -FX-Ceiling cover plate

Right: FX2-Up-PLUS arm with following accessories: -FX2-Bracket kit-D-50/75/100-L500 -FX2-Ceiling cover plate-PLUS





Other mounting examples:

Left: Overbench cabinet mounting with FX2-Up/Down-Through arm

Middle: Shelf mounting with FX2-Up-Low arm and following accessories: -FX2-Bench bracket kit

Right: Floor mounting with FX2-Up-Low arm and following accessories: -FX-Classic bracket

-FX-Cut2fit extension-L1100