

The best and most cost-efficient solution for applications where small, flexible and easy-to-use arms are required.



Nederman FX2 arms are made of lightweight anodized aluminium sections, with three adjustable, composite friction joints. Offering strength and durability combined with easy handling, they can be used in many types of environment. They are especially suitable for applications where small, flexible and easy-to-use arms are required

A robust and reliable all-round arm for general applications where there is little risk of electrical discharges or attack by aggressive chemicals.

- Optimal efficiency and low noise provides safe and quiet working environment
- Ceilings, walls and floors or fixed to worktops mountings and cut2fit extension profile gives maximum installation flexibility
- The two outermost arm joints can rotate and swivel through 360°, which gives the unique maneuverability
- The lean, smooth and aesthetic design allows arms to fit in well in any environment without compromising its durability and reliability
- Highly integrated products that save customers' time and costs, as well as providing the reliability and functionality to deliver a better performance

Product name	BenchTop Extraction Arm FX2 100 Original
Noise level (dB(A))	62 dB(A) at 450 m3/h
Installation	[Indoor]
Material	Tubes in anodizied aluminium. Joints in PP plastic. Duct connectors in EPDM rubber. Minihood in PP plastic.
Fume temperature	max 70°C
Extraction arm diameter (mm)	100
Airflow (m³/h)	200-450
Arm length (m)	

 $\epsilon$ 

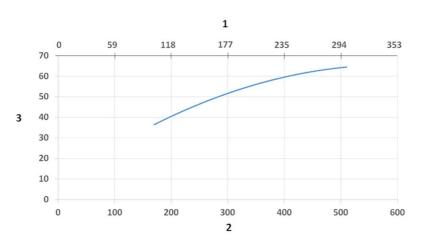


[image]	Description	Weight (kg)	[model]
<b>✓</b>	FX2-ORIG-D100-L1200-Up/Down-Low	4,8	70604744
	FX2-ORIG-D100-L1200-Up-PLUS	5,9	70604844
and in	FX2-ORIG-D100-L1200-Up/Down-Thr	4,1	70604944
	FX2-ORIG-D100-L1800-Up-Low	5,9	70605044
	FX2-ORIG-D100-L1800-Up-PLUS	7,7	70605144
	FX2-ORIG-D100-L1800-Down-Low	5,9	70605244
	FX2-ORIG-D100-L1800-Down-Through	5,2	70605344
	FX2-ORIG-D100-L2400-Up-Low	6.9	70605444
	FX2-ORIG-D100-L2400-Up-PLUS	8,7	70605544



	[accessory]	[partno]
	FX-Bracket kit-D50/75/100-L190	70501144
	FFX2-Bracket kit-D50/75/100-L500	70377042
	FX2-Wall BRKT kit-Flat-L190-White	70377043
	FX2-Wall-P BRKT kit-D50/75/100-L190	70377046
	FX2-Bench bracket kit-D50/75/100, Complete mounting kit for mounting FX2 50/75/100 arms on the bench edge.	70501444
	FX-Classic bracket-D50/75/100. The classic bracket should be used together with Cut2fit extension profile for mounting FX2 50/75/100 arms on the ceiling, wall, floor or on top of other horizontal surface.	70501244
	FX-Cut2fit extension-L1100.	70501344
	FX-Cut2fit extension-L2200	70374600
(10.25)	FX-Ceiling cover plate.  Cover false/dropped ceiling openings caused by both extension profile and ducting.	70502644
	FX2-Ceiling cover plate-PLUS	70377045
	FX-Combi hood-ORIGINAL-D50/75/100	70500144
China China	FX-Dome hood-ORIGINAL-D50/75/100	70376982
	FX-Metal hood-ORIG/CHEM-D50/75/100	70500444
	FX-Flange hood-ORIGINAL-D50/75/100. Transparent flange hood, made of PET-G plastic, is designed to maximize the capture zone without hinder objects on the bench or the user. It can be attached directly on minihood, irrespective of arm size.	70502844
	FX2-Duct connector-ORIG/CHEM-D100. Grey duct connector to ease the coupling of 100mm (4 inch) Alu duct to external 125mm (5 inch) ductwork. Please note all arms are already supplied with a duct connector as standard.	70377040
	FX2-Al duct-L1000-D75/100toD100. Aluminum duct with 100 mm (4 inch) diameter and 1000 mm (39.37 inch) length is designed to replace vertical ventilation duct above the swivel of FX2 75/100 arm. This is a good looking alternative to standard, ventilation duct.	70377058
	FX2-Al duct-L2000-D75/100toD100. Aluminum duct with 100 mm (4 inch) diameter and 2000 mm (78.74 inch) length is designed to replace vertical ventilation duct above the swivel of FX2 75/100 arm. This is a good looking alternative to standard, ventilation duct.	70377059
5	FX2-Hose support ring-D100. Place into the 100 mm (4 inch) hose to support the connection between the hose and the duct connector of the arm. A must to connect the hose to arm.	70377068
6	FX2-Hose support ring-D125. Place into the 125 mm (5 inch) hose to support the connection betwen the hose and the duct connector of the arm. A must to connect the hose to arm.	70377069

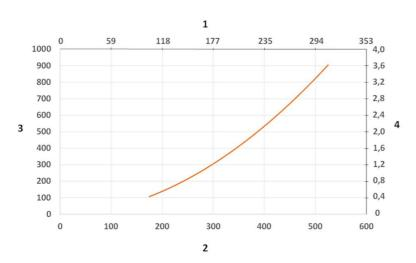




Sound Level diagram:

- 1) X- Axis: Air Flow Rate (cfm)
- 2) X- Axis: Air Flow Rate (m/h)
- 3) Y-Axis: Sound Pressure Level (dB) (A))



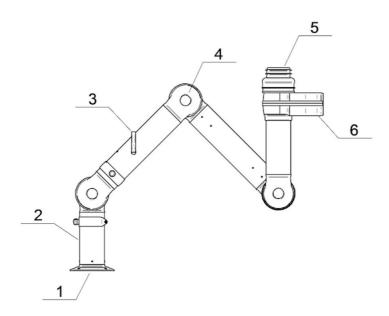


Pressure Drop diagram:

- 1) X- Axis: Air Flow Rate (cfm)
- 2) X- Axis: Air Flow Rate (m/h)
- 3) Y-Axis: Static Pressure Drop (Pa)
- 4) Y-Axis: Static Pressure Drop (in. wg.)



#### BenchTop Extraction Arm FX2 100 Original



Material:

1) Flange: PP

2) Tubes: Aluminum, anodized 10  $\mu m$ 

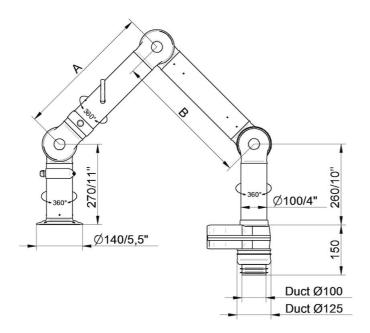
 Damper adjustment handle: Aluminum, anodized 10 μm Internal spring: Staineless steel
 Damper blade: Conductive TP & PP plastic

Joints: PP with glass fibre reinforcement
 Plastic rings: PP with glass fibre reinforcement
 Axial locking rings: PP with glass fibre reinforcement
 Adjustment knobs: PA & EDS plastic
 Threaded shaft inside joints: Stainless Steel

5) Duct connector: EPDM Rubber

Swivel: Aluminum, powder coating
 Rivets: Aluminum
 Bearings swivel: PP plastic with glass fibre reinforcement





• FX2-ORIG-D100-L1200-Up/Down-Low

Part number: 70604744

Max. working radius: 1170 mm (46,1 in)

A: 450 mm (17,7 in) B: 450 mm (17,7 in)

• FX2-ORIG-D100-L1800-Down-Low

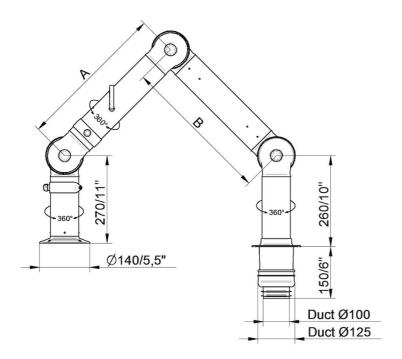
Part number: 70605244

Max. working radius: 1770 mm (69,7 in)

A: 750 mm (29,5 in) B: 750 mm (29,5 in)



#### BenchTop Extraction Arm FX2 100 Original

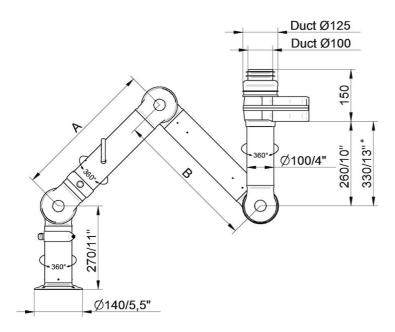


• FX2-ORIG-D100-L1200-Up/Down-Through Part number: 70604944 Max. working radius: 1170 mm (46,1 in) A: 450 mm (17,7 in) B: 450 mm (17,7 in)

• FX2-ORIG-D100-L1800-Down-Through Part number: 70605344 Max. working radius: 1770 mm (69,7 in) A: 750 mm (29,5 in) B: 750 mm (29,5 in)



#### BenchTop Extraction Arm FX2 100 Original

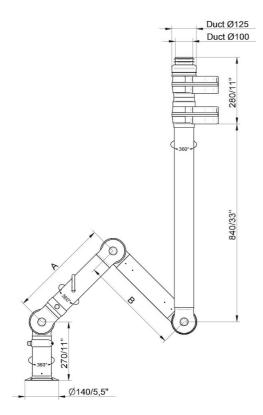


• FX2-ORIG-D100-L1200-Up/Down-Low Part number: 70604744 Max. working radius: 1170 mm (46,1 in) A: 450 mm (17,7 in) B: 450 mm (17,7 in)

• FX2-ORIG-D100-L1800-Up-Low Part number: 70605044 Max. working radius: 1770 mm (69,7 in) A: 750 mm (29,5 in) B: 750 mm (29,5 in)

\* FX2-ORIG-D100-L2400-Up-Low Part number: 70605444 Max. working radius: 2290 mm (90,2 in) A: 1010 mm (39,7 in) B: 1010 mm (39,7 in)



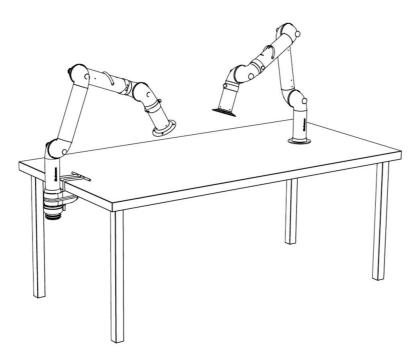


FX2-ORIG-D100-L1200-Up-PLUS
Part number: 70604844
Max. working radius: 1170 mm (46,1 in)
A: 450 mm (17,7 in)
B: 450 mm (17,7 in)

• FX2-ORIG-D100-L1800-Up-PLUS Part number: 70605144 Max. working radius: 1770 mm (69,7 in) A: 750 mm (29,5 in) B: 750 mm (29,5 in)

• FX2-ORIG-D100-L2400-Up-PLUS
Part number: 70605544
Max. working radius: 2290 mm (90,2 in)
A: 1010 mm (39,7 in)
B: 1010 mm (39,7 in)

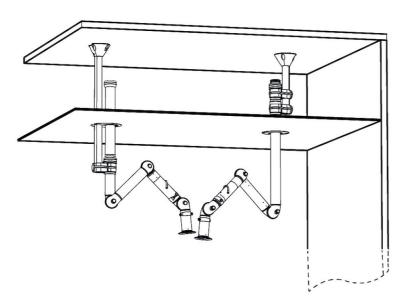




Bench mounting examples: Left: FX2-Down-Low arm with following accessories: -FX2-Bench bracket kit-D-50/75/100

Right: FX2-Down-Through arm





Ceiling mounting example:

Left: FX2-Up-Low arm with following accessories:

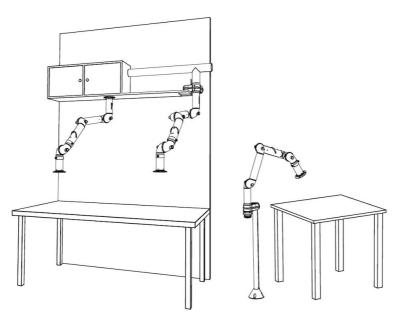
- -FX-Classic bracket
- -FX-Cut2fit extension-L1100
- -FX2-Alu duct
- -FX2-Duct connector-ORIG/CHEM-D100
- -FX-Ceiling cover plate

Right: FX2-Up-PLUS arm with following accessories:

- -FX2-Bracket kit-D-50/75/100-L500
- -FX2-Ceiling cover plate-PLUS



## BenchTop Extraction Arm FX2 100 Original



Other mounting examples:

Left: Overbench cabinet mounting with FX2-Up/Down-Through arm

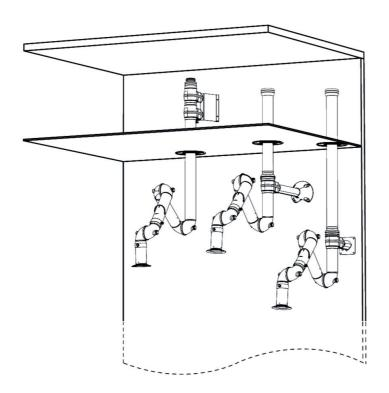
Middle: Shelf mounting with FX2-Up-Low arm and following accessories: -FX2-Bench bracket kit

Right: Floor mounting with FX2-Up-Low arm and following accessories:

- -FX-Classic bracket
- -FX-Cut2fit extension-L1100



#### BenchTop Extraction Arm FX2 100 Original



Wall mounting examples:

Left: FX2-Up-PLUS arm with following accessories:

- -FX2-Wall-P BRKT kit-D-50/75/100-L190
- -FX2-Ceiling cover plate-PLUS

Middle: FX2-Up-Low arm with following accessories:

- -FX2-Bracket kit-D-50/75/100-L500
- -FX2-Ceiling cover plate-PLUS
- -FX2-Alu duct
- -FX2-Duct connector-ORIG/CHEM-D100

Right: FX2-Up-Low arm with following accessories:

- -FX2-Wall BRKT kit-Flat-L190-White
- -FX2-Ceiling cover plate-PLUS
- -FX2-Alu duct
- -FX2-Duct connector-ORIG/CHEM-D100