

FibreDrain® oil smoke collector for continuous operation.



Nederman FibreDrain® OSF oil smoke collectors are designed to handle large amounts of neat oil mist during continuous operation. They are developed with focus on high efficient filtration together with low maintenance cost.

Nederman FibreDrain® OSF 2x2000 has as standard 3 filter-stages where the first 2 stages consists of filter cassettes with Nederman's FibreDrain® technology. Nederman have a wide range of different types of filters to suit many different kind of applications. The third stage consists of a HEPA filter in filter class H13 with an efficiency of 99,95% for MPPS according to EN1822. All tower built Nederman FibreDrain® OSF units are prepared for use of pre filter. OSF 2x2000 have a top mounted radial fan.

- Three filter stages, optional pre-filter
- Gauges for reading of pressure drop over each filter stage
- Drain: 4 off 1 1/2"
- Non-vibration fan suspension system

| Product name | OSF 2x2000 SM |
|-----------------------------|---|
| Standard | 2009/125/EC |
| Volume (for shipping) (m³) | 10.6 |
| Noise level (dB(A)) | <70 dB(A) @1,5 m from service side with optional fan enclosure and silencer |
| Protection class | IP55 |
| Filter efficiency (%) | 99,95 |
| Installation | Indoor |
| Material | Sheet metal, painted both inand outside. |
| Filter cleaning method | Self-Draining |
| Working pressure (kPa) | Max 3700 Pa |
| Capacity (max airflow m3/h) | 4000 |
| Operating Temperature | 60 deg C (limited by filter) |
| Power Voltage (V) | 400/690 |
| Frequency (Hz) | 50 |
| No of phases | 3 |
| Number of filter elements | 12 |
| Amperage (A) | 13 / 7,5 |
| Colour | NCS-S 1005 B20G |
| Weight (kg) | 1115 |
| Power (kW) | 7,5 |
| Note | Plus 4 optinal filter element. |





| Image | Description | Model |
|---|--|-----------|
| 7. 1. 1. 1. 1. 1. 1. 1. 1. 1. 1. 1. 1. 1. | OSF 2x2000, Inlet flange 350x350mm left. Drain $4x1\%''$ Female. | 12401141* |
| | OSF 2x2000, Inlet flange 350x350mm right. Drain $4 \times 1 \frac{1}{2}$ " Female. | 12401142* |

^{*}Plus 4 optinal filter element.



| | Accessory | Part No |
|-------------|--|------------|
| | Drain pump box, 50 Hz, 10 litre/min at 5m, including controller | 12400054* |
| a) | Drain container with piping | 12400764** |
| | Optional FibreDrain Pre Filter ORF 610x610x96 mm. | 12400039 |
| | FibreDrain Filter 1 OSF; 600x600x292 mm | 12400006 |
| | FibreDrain Filter 2 OSF; 600x600x292 mm | 12400007 |
| 0 | Inlet adapter OSF 2x2000 | 12401157 |
| FRI | Extension structure OSF 2x2000, OMF 2x4000 | 12401164 |
| | Fan enclosure 2 filters in depth | 12401109 |
| | Silencer 90° Ø 400 mm | 12401158 |
| | Drain pump box, 50 Hz, 10 litre/min at 10m, including controller | 12401330 |
| | OSF/OMF Instruction manual for mounting system for electric components | 12401342 |
| | OMF/OSF/MQL mounting system for electrical components | 12401341 |
| Limited St. | Frequency inverter with 5kPa pressure sensor. 7,5kW | 73008917 |
| ter- s | Frequency inverter with 5kPa pressure sensor. 11kW | 73008918 |

^{*}Drain connection must be elevated min 200 mm from pump box support level **Drain connection must be elevated min 420mm from container support level







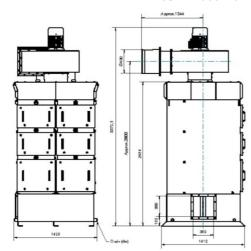


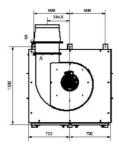




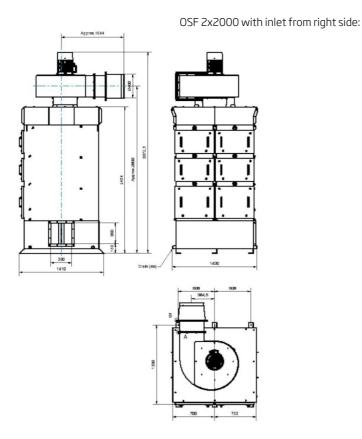


OSF 2x2000 with inlet from left side:



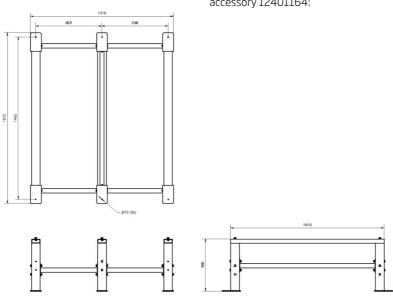








Dimension Extension Structure OSF2x2000_OMF2x4000, accessory 12401164:



Dimension Fan Enclosure_OSF2x2000_3x2000_4x2000_5x200_0MF2x4000_4x4000, accessory 12401109:

