

Cartridge filter for both indoor and outdoor installations. It is suitable for smoke, fumes, dust and combustible dust and can be used for many different industries.





MCP SmartFilter Ex is a multi-purpose filtration system. It is customizable to perfectly fit customer specific demands with airflow up to 28 000 m3/h. Suitable for smoke, fumes, dust and combustible dust and can be used in several different applications such as welding, metal cutting and general dust.

The modular design allows for standalone solutions as well as multifilter solutions for extended requirements. With a new and innovative cartridge design - the squircle shape utilizes the square space within the dust collector in the most optimal way and generates high cartridge airflow. Thus, decreasing the size and hence the footprint of the system.

Constructed with 2 mm galvanized steel panels, it is easy to install, cost effective to ship and provides corrosion protection. The design is optimized for long filter lifetime providing low cost of ownership. Insight ready control with advanced pulse cleaning logic provides for full system operation including control and monitoring, as well as gateway functionality for cloud communication.

It has full compliance to global directives, especially important on combustible dust (ATEX) applications. The MCP SmartFilter has a large accessories program including; fans, inlets, bins etc. and the cartridges are available in a wide variety of materials.

- Gain control over filtration performance with Insight Analytics. Nederman's unique monitoring technology
- Optimized footprint through innovative cartridge design with high airflow
- Reduced TCO through intelligent cleaning system, long filter cartridge life-time and optimized footprint
- Future Proof system that is IoT prepared- Insight Ready
- Controller, HMI and Gateway all in one unit with the Insight Control Panel.

Product name	MCP SmartFilter Ex	
	MCP SmartFilter Ex	
Filter efficiency (%)	99,9	
Compressed air consumption	60 litres per cleaning pulse at 6,0 bar compressed air	
Installation	Indoor, Outdoor	
Material	2 mm galvanised sheet metal	
Suitable for combustible dust	True	
Filter cleaning method	Pulse jet	
Application	Fumes, Dust	
Working pressure (in. wg)	Vacuum max. 6 kPa. Overpressure max. 0 Pa. (1,5 kPa for silotop solution)	
Dustbin volume (gal)	50 or 100 litre bin	
Filter Area (ft²)	Polyester: 30 to 192 m2	
Capacity (max airflow cfm)	2650 to 16500	
Operating Temperature	-20 to +70 Deg. C.	
Filter type	Cartridge	
Filter material	Depending on application	
Note		











Image	Description	Number of filter elements	Model
AA	MCP-2-8S-Ex SmartFilter	8	MCP-2-8S-Ex
	MCP-4-16S-Ex SmartFilter	16	MCP-4-16S-Ex
A	MCP-6-24S-Ex SmartFilter	24	MCP-6-24S-Ex
	MCP-8-32S-Ex SmarFilter	32	MCP-8-32S-Ex
	MCP-2-8SL-Ex SmartFilter	8	MCP-2-8SL-Ex
	MCP-4-16SL-Ex SmartFilter	16	MCP-4-16SL-Ex
A CONTRACTOR OF THE PARTY OF TH	MCP-6-24SL-Ex SmartFilter	24	MCP-6-24SL-Ex
A A	MCP-8-32SL-Ex SmartFilter	32	MCP-8-32SL-Ex



Product Marking of MCP SmartFilter Ex



Product marking of MCP SmartFilter Ex

Pred,max	Pred,max KST	
0,3 bar	St1 (0 to 200 bar m s ⁻¹) St2 (> 200 to 300 bar m s ⁻¹) St3 (> 300 bar m s ⁻¹)*	None-zone Zone 22*

MCP SmartFilter Ex specifications

Cartridge material

- SC100 Spunbond polyester
- SC140 Spunbond polyester with antistatic treatment
- SC141 Spunbond polyester with antistatic treatment and PTFE coating
- SC150 Spunbond polyester with ePTFE membrane
- SC151 Spunbond polyester with antistatic treatment and ePTFE membrane
- SC178/SC179 80% cellulose, 20% polyester material with nanofiber
- SC190 Spunbond polyester with PTFE coating

A – Height of Clean Air Chamber (mm)			
200	350	500	650
Shown in drawings	Add 150 mm in height	Add 300 mm in height	Add 450 mm in height



Filter area

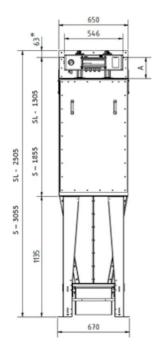
Filter type	Quantity of cartridges	SC100, SC140, SC141, SC150, SC151, SC190	Filter area (m²) SC178	SC179	Max. airflow (m³/h)*
MCP-2-8S MCP-2-8S-Ex	8	48,0	105,6	52,0	7000
MCP-4-16S MCP-4-16S-Ex	16	96,0	211,2	104,0	14000
MCP-6-24S MCP-6-24S-Ex	24	144,0	316,8	156,0	21000
MCP-8-32S MCP-8-32S-Ex	32	192,0	422,4	208,0	28000
MCP-2-8SL MCP-2-8SL-Ex	8	30,4	67,2	32,8	4500
MCP-4-16SL MCP-4-16SL-Ex	16	60,8	134,4	65,6	9000
MCP-6-24SL MCP-6-24SL-Ex	24	91,2	201,6	98,4	13500
MCP-8-32SL MCP-8-32SL-Ex	32	121,6	268,8	131,2	18000

^{*}Max. air flow is dependent on the dust type, etc.

Figure	Description	Figure	Description
	Top mounted FM-fans 50 Hz or 60 Hz up to 14000 m³/h		Leg height extensions from 0 mm to 2000 mm to fit larger bins/containers, rotary valves and big bags
	Combifab remote fans 50 Hz or 60 Hz		Leg width extension 300 mm to left, right or both sides to fit larger bins/containers, rotary valves and big bags
	Noise enclosure to reduce fan and motor break-out- noise of FM-fans	T	Suspension below rotary valve for big bag
	Dual silencer to reduce air flow, fan noise and motor break-out-noise of FM-fans (available with grid (indoor use), grid and rain cover (outdoor use) or flange for duct connection)		Isolation box for pressure tank incl. cleaning valves
	Regulation (iris) damper at fan inlet for FM-fans		Access platform with ladde for maintenance
eel	Dust bins (50 I, 50 I with wheels and 100 I with wheels)		Lime feeder NFKG-70
	Plastic bag in the dust bin with pressure compensation set 'bin balancing'	0 🛊 🔪	Several sensors available for extraction, filtration and discharge process
	Rotary valves NRS3 and NRSZ3		Water separator and pressure regulator
	Dust discharge valve NFUS3	to	QF-duct system



MCP-2-8S / MCP-2-8S-Ex MCP-2-8SL / MCP-2-8SL-Ex



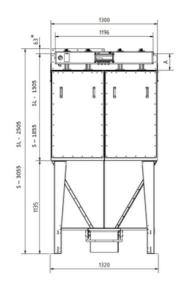
All dimensions in mm.

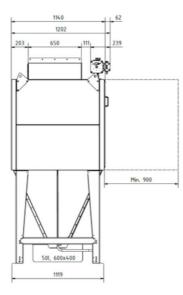
If 50 liter bin with wheels 90 mm must be added to the height.

^{*} to be included only if a top mounted FM fan is used (transition for fan).



MCP-4-16S / MCP-4-16S-Ex MCP-4-16SL / MCP-4-16SL-Ex





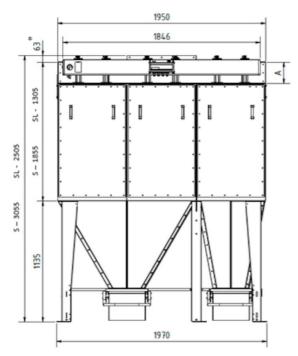
All dimensions in mm.

If 50 liter bin with wheels 90 mm must be added to the height.

 $\mbox{\ensuremath{\star}}$ to be included only if a top mounted FM fan is used (transition for fan).



MCP-6-24S / MCP-6-24S-Ex MCP-6-24SL / MCP-6-24SL-Ex



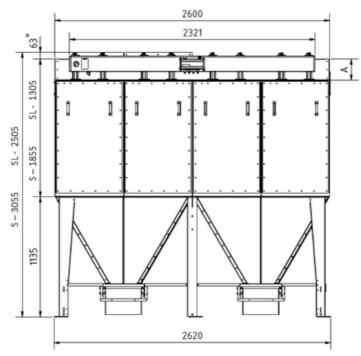
All dimensions in mm.

If 50 liter bin with wheels 90 mm must be added to the height.

^{*} to be included only if a top mounted FM fan is used (transition for fan).



MCP-8-32S / MCP-8-32S-Ex MCP-8-32SL / MCP-8-32SL-Ex



All dimensions in mm.

If 50 liter bin with wheels 90 mm must be added to the height.

^{*} to be included only if a top mounted FM fan is used (transition for fan).